

# FOR FLUSH MOUNTING

#### **SLIM-DOORSTRIKE**

## PROFESSIONAL TECNODIMENSIONE ELECTRICAL DOOR STRIKE

Anti-panic "fail-safe" model (designed to disengage in the event of power failure) with RR sensor to control the door status and front plate for recess-mounting. Available on request with a mini spring bolt and adjustable self-lubricating bolt.

#### One unit...

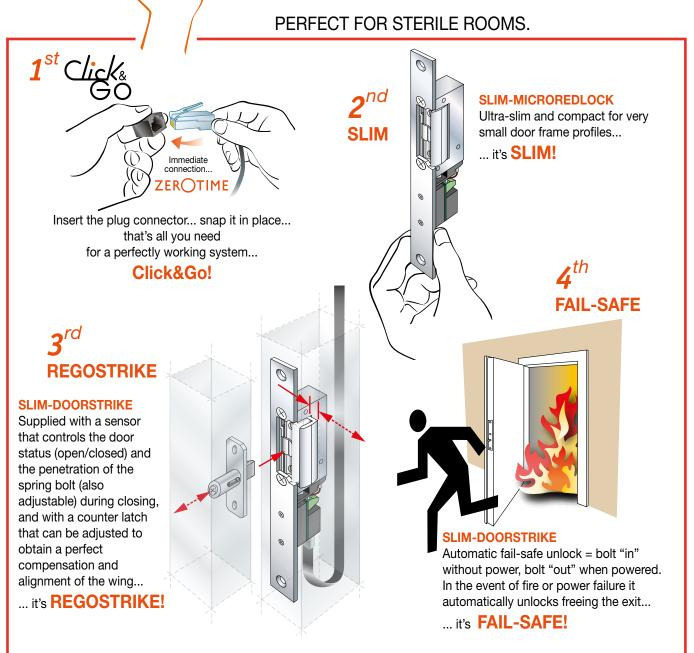
for 3 different needs.

 $l^{st}$  Immediate installation ZEROTIME = Click&Go

2<sup>nd</sup> Ultra-slim and compact design to suit all door frame sections = SLIM

Sensor controlling the door status and adjustable counter latch = **REGOSTRIKE** 

fail-safe; it automatically unlocks in the event of power failure freeing the door for emergency exit also in the event of fire = **FAIL-SAFE** 





SLIM-DOORSTRIKE "CLICK & GO" with

-22

0

28

180

112

SLIM-DOORSTRIKE

electrical door strike, "CLICK & GO"

mini spring bolt

For conventional

Flat front piece

0,

3

20

mounting

MINI SPRING BOLT

Ø 12

Spring bolt Stroke

adjustable

from 5÷12 mm

(quote espresse

in mm)

#### PROFESSIONAL ELECTRICAL DOOR STRIKE

#### SLIM-DOORSTRIKE

With quick fitting 8 pole RJ45 plug to simplify installation and wiring





Q.ty

N°

ordering information 📖

**MODELS** 

0158J12RW

Electrical door strike for recess-mounting.	
Ideal for "clean rooms".	

Se Dis If a SL

Series SLIM-DOORSTRIKE (fail-safe) "anti-panic" model =
Disengages in the event of power failure.
If a fire breaks out and no power is available, the electrical
SLIM-DOORSTRIKE automatically disengages to allow a safe
evacuation.

#### Models for 12 Vdc power supply

SLIM-DOORSTRIKE electrical door strike for flush mounting, "CLICK & GO" technology, with one 8-pole RJ45-8 quick fitting female connector for immediate connections.

- Fail-safe (anti-panic) version with 100% ED coil for a continuous
- RR microswitch sensor controlling the door status
- Adjustable counter latch
- 12 Vdc/280 mA power supply

Supplied with flat front plate in stainless steel.

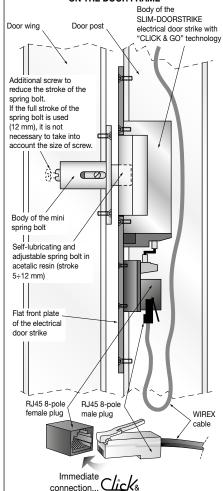
#### Models for 24Vdc power supply SLIM-DOORSTRIKE electrical door strike for flush mounting, 0158J14RW "CLICK & GO" technology, same characteristics as the model above but for a 24Vdc/140 mA power supply. Accessory (optional) Mini spring bolt for recess-mounting with adjustable spring 004910K

bolt. Body with recess-mounting flange in anodised machined aluminium with a "silver" finish. Self-lubricating spring bolt in acetalic resin with stroke adjustable from 5 to 12 mm.

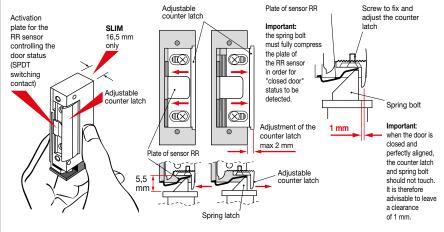
Note: on request, electrical SLIM-DOORSTRIKE can even be supplied with front plate in anodised machined aluminium, with customised shape, for alignment and mounting without visible cuts on custom profiles with rounded sections ("CLEAN" versions).

### EXAMPLE OF RECESS-MOUNTING ON THE DOOR FRAME

0



#### Electrical SLIM-DOORSTRIKE with RR sensor to control the door status and adjustable counter latch



#### Adjustable mini spring bolt to quickly compensate the port

