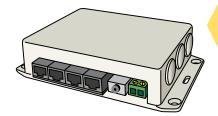




with structured and pre-cabled WIREX cables, fitted with 8-pole RJ45 quick connection plug





## Microprocessor based VOXTRONIX

## PROFESSIONAL TECNODIMENSIONE INTERCOM CONTROL MODULE

An interface that controls the alternating intercom communications system using "push&call" button. It houses the amplification and volume adjustment circuits; it controls two A and B channels which must be connected to two SLIM-DUALVOX intercoms respectively.

### One unit... for **3** different needs

**1**<sup>st</sup> Immediate installation ZEROTIME = Click&Go ZEROTIME

- 2<sup>nd</sup> It can be instantly programmed thanks to the Jumpers = MULTISELECT
- It has a modular configuration that can be expanded
   in "cascade" for intercom points or multiple of
   2...4...8...12 intercom points without limitations = EXPANDER

PERFECT FOR INTERCOM COMMUNICATIONS OF PASSBOX AND CLEAN ROOMS.



Insert the plug connector... snap it in place... that's all you need for a perfectly working system... Click&Go!

#### **S** EXPANDER VOXTRONIX base configuration

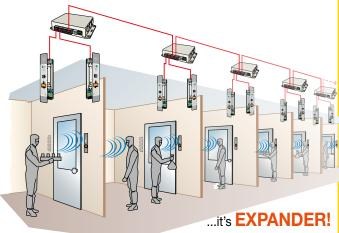
is made up of 1 two-channel "VOXTRONIX" control interface connected to two "SLIM-DUALVOX" intercoms to create the ideal application for Passbox structures or two isolated rooms.



# **VOXTRONIX** is designed to allow the configuration in "cascade" of multiple communication systems

of 2... 4... 8... 12 intercom points without limitations. By connecting a two channels VOXTRONIX module to the subsequent ones, it is possible to flexibly set-up a multiple intercom system; in this way the communication of any one single point of the system should be listen, contemporarly to all other points and conseguently the replays too...

### VOXTRONIX in multiple configuration

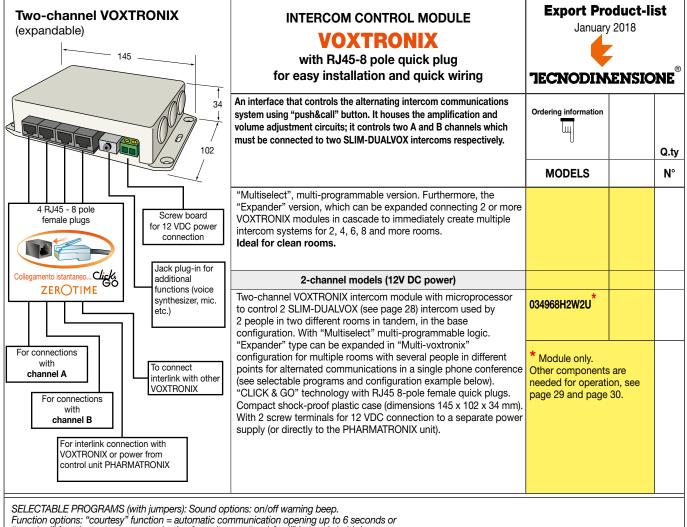


Z MULTISELECT



Microprocessor-based VOXTRONIX interface with two channels, to manage 2 SLIM-DUALVOX intercom units. Tecnodimensione systems can be immediately adapted to all plants, depending on their configuration, both during commissioning and after start-up. As it does not require changes to the module or the installation of new connection lines, it is the ideal solution to meet current and future customers' needs. It is in fact sufficient to use the Jumpers integrated in the module to immediately select the required program. VOXTRONIX can be programmed in several modes because ...

### ...it's MULTISELECT!



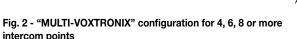
standard" function = open communication for as long as "push&call" button is held down.

IMPLEMENTATIONS: Increase sound power by additional external speaker to be connected to the SLIM-DUALVOX unit (see specific documentation). Centralised female mic jack (i.e.: star) for general and simultaneous communications to all intercoms in the various separate rooms (or alternating) for connections with additional "voice synthesizers" to automatically send pre-recorded messages and warnings (on request).

### **CONFIGURATION EXAMPLES**

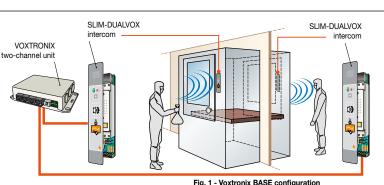
Fig. 1 - BASE configuration for two intercom points

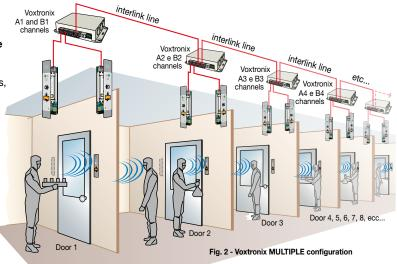
The Tecnodimensione base configuration intercom system is made up of 1 two-channel "VOXTRONIX" control interface connected to two "SLIM-DUALVOX" intercoms to create the ideal application for Passbox structures or two isolated rooms. In fact, two operators in two different rooms can easily communicate reciprocal warnings and voice confirmations with this connection (alternating communications by pressing the "push&call" button).



The Tecnodimensione "VOXTRONIX" system is already set to become a "multiple" intercom system for more than two channels, even 4, 6, 8 or more. Essentially, the "Multi-voxtronix" multiple system is easy to create by interconnecting identical "sister" VOXTRONIX unites to the first two-channel "base" VOXTRONIX interface in cascade via interlink. With this configuration, "Multi-voxtronix" allows several people in remote points to list or communicate in alternation in a single phone conference with fast service communications.

In this way the communication of any one single point of the system should be listen, contemporarly to all other points and conseguently the replays too.



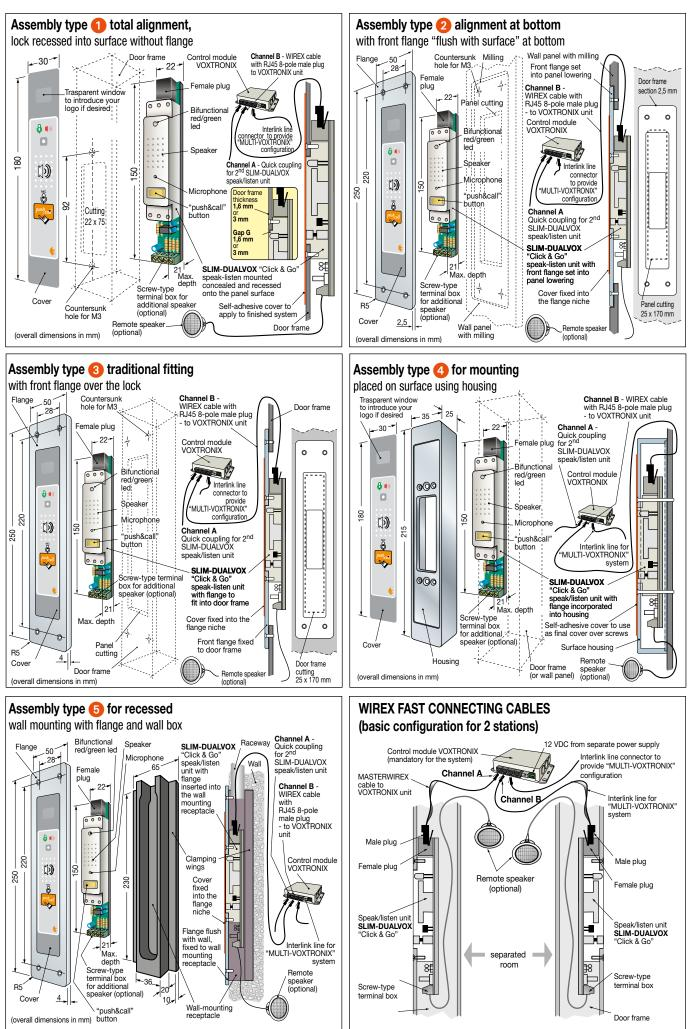


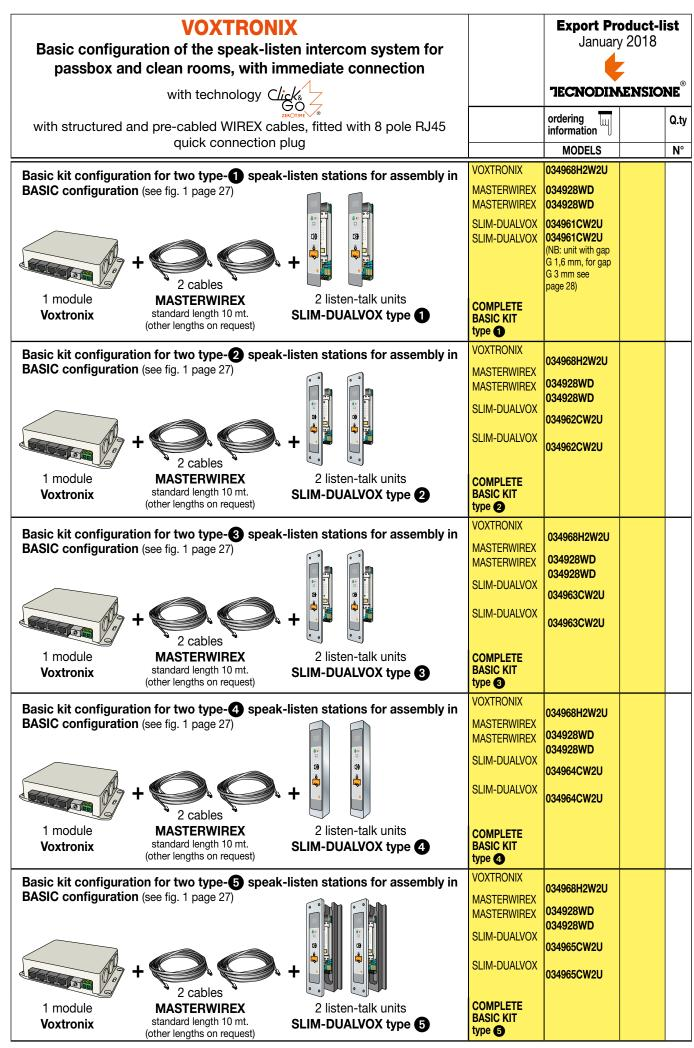
	SLIM-DUALVOX INTERCOM UNIT "Push&call" technology for VOXTRONIX intercom system	Export Product-list January 2018	
<ul> <li>SLIM-DUALVOX speak-listen with:</li> <li>with 1 RJ45-8 pole female quick fit plug for necessary connections with VOXTRONIX module (see page 27).</li> <li>1 bifunctional red/green led to indicate listening/communication status.</li> <li>1 "push&amp;call" button to activate the communication.</li> <li>1 "push&amp;call" button to activate the communication.</li> </ul>			
	speaker + microphone that work in using the "push&call" button.	ordering information	Q.ty
	Models for 12 Vdc/70mA power supply	MODELS	N° ∎
Assembly type ① fully aligned concealed for recess- mounting without flange on the same plane of the door frame panel *	<ul> <li>SLIM-DUALVOX speak-listen unit type 1 "Click &amp; Go" technology with fully aligned concealed for recess-mounting on the same plane of the door frame panel without flange. Ideal to achieve a surface (without roughness) that is easy to clean. Supplied with front panel and gap G for sections with a thickness of 1.6 mm. Complete with self-adhesive cover designed to be applied after the final installation of the system.</li> <li><b>* In this case it is advisable to prepare the recess during the door frame machining.</b></li> </ul>	034961CW2U* * Module only. Other components are needed for operation, see page 29 and page 30.	
	Same with front panel and gap G for sections with a thickness of 3 mm.	034961CW2U3*	
Assembly type 2 fully aligned at milling for recess-mounting with front flange on	SLIM-DUALVOX speak-listen unit type 2 "Click & Go" technology for aligned recessed flush fitting in bottom of panel using front flange (e.g. To mount on wall panel next to the door frame on the post where no chasing can be carried out).	034962CW2U*	
the same plane of the panel surface $\blacklozenge$	<ul> <li>Supplied with front flange in anodized aluminium with "silver" finish - 250 x 50 mm, thickness 2.5 mm for recess-mounting on the same plane of the panel surface for aligned recessed flush fitting in bottom of plane using front flange.</li> <li>Cover pre-assembled and fixed into the flange niche.</li> <li>In this case, it is advisable to prepare sunk milling during the panel machining phase.</li> </ul>	* Module only. Other components are needed for operation, see page 29 and page 30	
Assembly type ③ for conventional flush mounting with front flange overlapping door frame	<ul> <li>SLIM-DUALVOX speak-listen unit type 3 "Click &amp; Go" technologyfor traditional recessed fitting using flange.</li> <li>Supplied with front flange in anodized aluminium with "silver" finish - 250 x 50mm, thickness 4 mm for flush mounting.</li> <li>Cover pre-assembled and fixed into the flange niche.</li> <li>Mounting can be carried out "on site", directly onto the installed door frame.</li> </ul>	034963CW2U* * Module only. Other components are needed for operation, see page 29 and page 30.	
Assembly type 4 for surface mounting with using housing	SLIM-DUALVOX speak-listen unit type 4 "Click & Go" technologyfor mounting placed on surface using housing. With extra-strong protective housing, made in anodized silver finish aluminium (35 x 25 x 215 mm). Self-adhesive cover in polycarbonate, provided separately and designed to be used as final cover to hide the 4 fixing screws of the housing on the door frame. Useful when you wish to avoid recess-mounting or cuts on the door frame.	034964CW2U* * Module only. Other components are needed for operation, see page 29 and page 30.	
Assembly type for recessed wall-mounting with flange and wall-mounting receptacle	<ul> <li>SLIM-DUALVOX speak-listen unit type 5 "Click &amp; Go" technology for recessed assembly using flange and wall box.</li> <li>Supplied with front flange in anodized aluminium with "silver" finish - 250 x 50 mm, thickness 4 mm, to be fixed to the housing by placing on wall surface.</li> <li>Self-adhesive cover in polycarbonate pre-assembled and fixed into the flange niche. Also fitted with wall box with "wings" for rapid anchoring (65 x 30 x 230 mm), in plastic taken from single block to be assembled "in a niche" in the wall to house the body of the speak-listen unit.</li> <li>Wall niche and cable channel to be prepared beforehand.</li> </ul>	034963CW2U* * Module only. Other components are needed for operation, see page 29 and page 30.	
Noise-proof power SPEAKER (Ø 150 mm) for noisy environments to connect to the screw-on terminal of the SLIM-DUALVOX listen-speak unit.		034969MST4 (opzional)	

Special configurations available at extra charge: Cover with your logo and/or customized.

For sizes, measurements and details of chasing, application examples and connection diagrams, see page 29.

## SLIM-DUALVOX INTERCOM UNIT - sizes, application examples and connection diagram





The MULTIVOXTRONIX configuration with 4, 6, 8 or more speak-listen stations (see fig. 2, page 27) is the sum of the aforesaid BASIC KITS (with 2 stations).